I/O MODULES G4

OPTO 22

ANALOG CURRENT LOOP OUTPUT

DATA SHEET


Form 425-010206

Description

The modules provide a single channel of transformer and optically-isolated digital-to-current conversion for 0-20 mA and 4-20 mA current loops. One of the unique features is that the isolated loop supply can be provided by the modules. This eliminates the need for the user to provide the loop power supply (typically 15-48 V) and also saves the associated wiring, barrier strips, etc. The modules also include complete electrical channel-to-channel isolation, which eliminates troublesome ground loop problems. Modules plug into an Opto 22 Modular controller or an analog I/O brick and are secured by a captive screw. The field connections are made through four contacts to the terminal strip located on the brick base or controller I/O board.

Part Numbers	Description
G4DA3	4 to 20 mA Output
G4DA8	0 to 20 mA Output

page 1/3



I/O MODULES G4 ANALOG CURRENT LOOP OUTPUT

OPTO 22

DATA SHEET

page 2/3

Form 425-010206

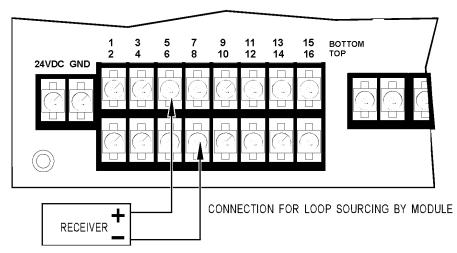
Specifications GENERAL SPECIFICATIONS

Response time	Full scale step change in 3 ms	
Maximum loop resistance when sourcing loop	650 W	
Resolution	12 bits	
Isolation (Transient) Input-to-output Input-to-analog supply	4,000 Vrms 4,000 Vrms	
Ambient temperature	-30° to 70° C	
Storage	-40° to 85° C	

	G4DA3	G4DA8
Output Current	4-20 mA	0-20 mA
Accuracy	16 µA	20 μΑ

Connections

NOTE: PICTURE SHOWS CONNECTION FOR MODULE IN POSITION 1.



I/O MODULES G4

ANALOG CURRENT LOOP OUTPUT

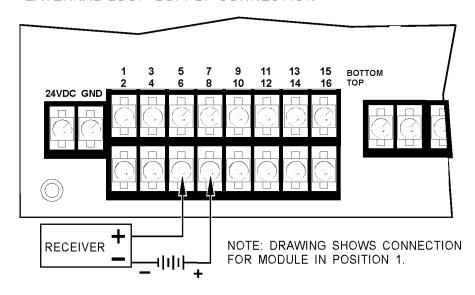
DATA SHEET

page 3/3

Form 425-010206

Connections

EXTERNAL LOOP SUPPLY CONNECTION



ALTERNATE EXTERNAL LOOP SUPPLY CONNECTION

